# Electricity Market Optimization: finding the best bid through stochastic programming.

## F.J. Heredia<sup>1</sup> C. Corchero<sup>1</sup>, M.P. Muñoz<sup>1</sup>,Eugenio Mijangos<sup>2</sup>

<sup>1</sup>Department of Statistics and Operations Research Universitat Politècnica de Catalunya (UPC)

<sup>2</sup>Department of Applied Mathematics, Statistics and Operations Research Universidad del Pais Vasco (UPV/EHU)

Project DPI2008-02154, Ministry of Science and Innovation, Spain

#### NUMOPEN 2010 - Barcelona, October 14, 2010

2/58

- 1 The problem : Iberian Electricity Market
- 2 The model: stochastic programming
- 3 The optimization: perspective cuts
- 4 The results: from data to optimal bid.
- 5 Conclusions

## 1 The problem : Iberian Electricity Market

- Iberian Electricity Market (MIBEL)
- Day-Ahead Market (DAM) in the MIBEL
- GenCo's optimal DAM bid problem

The model: stochastic programming.

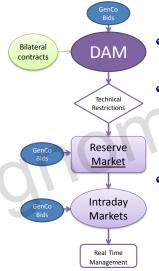
The optimization: perspective cuts

The results: from data to optimal bid.

5 Conclusions

Electricity Market Optimization - F.-Javier Heredia et al. - NUMOPEN 2010 - CRM Barcelona October 14, 2010 The problem : Iberian Electricity Market Iberian Electricity Market (MIBEL)

## Spanish Electricity Market



- The Spanish Electricity Market started up at January 1998.
- It stablished a fully competitive framework for the generation of electricity, with a set of market mechanism centralized and managed by the *market operator*.
- It included a Day Ahead Market, a Reserve Market and a set of Intraday Markets to which the generation companies (GenCo) could submit their sell bids.

Electricity Market Optimization - F.-Javier Heredia et al. - NUMOPEN 2010 - CRM Barcelona October 14, 2010 The problem : Iberian Electricity Market Iberian Electricity Market (MIBEL)

# Iberian Electricity Market (MIBEL)

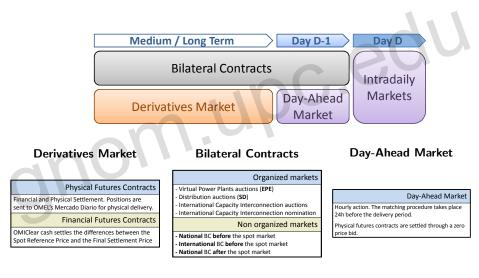


 The MIBEL (created in 2007) joins Spanish and Portuguese electricity system and it complements the previous mechanisms of the Spanish Electricity Market with a Derivatives Market.

- This Derivatives Market has its own market operator called *OMIP*, located in Portugal (www.omip.pt)
- The old Spanish market operator is renamed as *OMIE* and it is still in charge of the spot markets (www.omel.es).

Electricity Market Optimization - F.-Javier Heredia et al. - NUMOPEN 2010 - CRM Barcelona October 14, 2010 The problem : Iberian Electricity Market Iberian Electricity Market (MIBEL)

## Markets in the MIBEL



Electricity Market Optimization - F.-Javier Heredia et al. - NUMOPEN 2010 - CRM Barcelona October 14, 2010 The problem : Iberian Electricity Market Day-Ahead Market (DAM) in the MIBEL

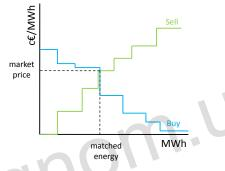
# Day-Ahead Market mechanism



- The Day-Ahead Market (DAM) is the most important part of the electricity market (78% of the total system demand traded through DAM on 2009).
- The objective of this market is to carry out the energy transactions for the next day by means of the selling and buying offers presented by the market agents.
- The DAM is formed up by twenty-four hourly auctions that are cleared simultaneously between 10:00 and 10:30am of day D-1.

Electricity Market Optimization - F.-Javier Heredia et al. - NUMOPEN 2010 - CRM Barcelona October 14, 2010 The problem : Iberian Electricity Market Day-Ahead Market (DAM) in the MIBEL

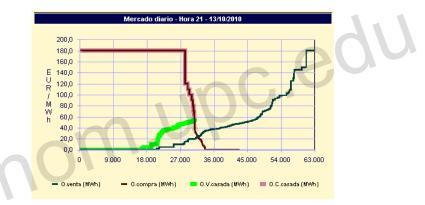
# Clearing mechanism



- To derive the aggregate offer (demand) curve, sell (buy) bids are sorted by increasing (decreasing) prices and their quantities are accumulated.
- At each auction t the clearing-price  $\lambda_t$  is determined by the intersection of the aggregated supply and demand curve
- All the sale (purchase) bids with a lower (greater) bid price are matched and will be remunerated at the same clearing price λ<sub>t</sub> irrespective of the original bid price.

Electricity Market Optimization - F.-Javier Heredia et al. - NUMOPEN 2010 - CRM Barcelona October 14, 2010 The problem : Iberian Electricity Market Dav-Ahead Market (DAM) in the MIBEL

## Actual clearing for October 13th at 21h



Clearing price :  $\lambda_{21} = 54.01 \in /MWh$ Total energy traded : 30.816,2 MWh (Source: www.omel.es) Electricity Market Optimization - F.-Javier Heredia et al. - NUMOPEN 2010 - CRM Barcelona October 14, 2010 The problem : Iberian Electricity Market GenCo's optimal DAM bid problem

# The GenCo's optimal DAM bid problem

The GenCo's optimal DAM bid problem considers a *Price-Taker* generation company with:



- A set of thermal generation units, *I*, with quadratic generation costs, start-up and shut-down costs and minimum operation and idle times.
- Each generation unit can submit sell bids to the 24 auctions of the DAM.
- A set of physical futures contracts, F, of energy  $L_i^{FC} j \in F$ .
- A pool of bilateral contracts B of energy  $L_k^{\scriptscriptstyle BC}$ ,  $k \in B$ .

Electricity Market Optimization - F.-Javier Heredia et al. - NUMOPEN 2010 - CRM Barcelona October 14, 2010 The problem : Iberian Electricity Market GenCo's optimal DAM bid problem

# Objectives

The objective of the study is to decide:

- the optimal economic dispatch of the physical futures and bilateral contract among the thermal units
- the optimal bidding at Day-Ahead Market abiding by the MIBEL rules
- the **optimal unit commitment** (binary on/off state) of the thermal units

maximizing the expected Day-Ahead Market profits taking into account futures and bilateral contracts.

## 1 The problem : Iberian Electricity Market

## 2 The model: stochastic programming

- Stochastic Programming
- Scenario generation
- Optimization model
- Optimal Bid Function

The optimization: perspective cuts

The results: from data to optimal bid.



12/58

13/58

# Stochastic Programming

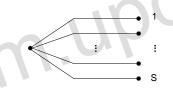
two-stage stochastic program with fixed recourse

$$\begin{array}{ll} \min \ z = c^T x + E_{\xi}[\min \ q(\omega)^T y(\omega)] \\ s.t. \ Ax = b \\ T(\omega)x + Wy(\omega) = h(\omega) \\ x \geq 0 \end{array}$$

- x: first-stage decision variables
- *c*, *b*, *A*: first-stage vectors and matrices.
- y(ω): second-stage decision variables for a given realization of the random variable ω ∈ Ω
- $q(\omega)$ ,  $h(\omega)$ ,  $T(\omega)$ : second stage data.

# Scenarios

 In stochastic programming the probability distribution of the random variable ω ∈ Ω is approximated through a discrete distribution with finite support (set of scenarios).



- The random data in this work are the prices λ<sup>s</sup> ∈ ℜ<sup>|T|</sup> at which the energy will be remunerated in the DAM.
- This random variables will be modeled through a set of scenarios S with associated spot prices λ<sup>s</sup> and probabilities P<sup>s</sup> = P(λ<sup>s</sup>), s ∈ S.

The model: stochastic programming

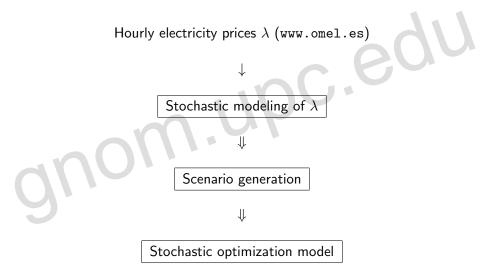
Scenario generation



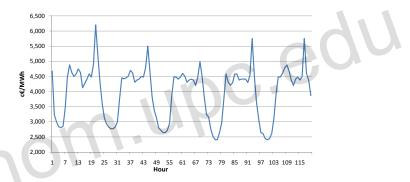
### 2 The model: stochastic programming

- Stochastic Programming
- Scenario generation
- Optimization model
  - **Optimal Bid Function**

## Outline



**Price characteristics** 



Electricity spot prices exhibit:

- Non-constant mean and variance
- Daily and weekly seasonality

- Calendar effects
- High volatility and presence of outliers

17/58

# Approaches to the modeling of $\lambda$

Several parametric and non-parametric approaches has been proposed:

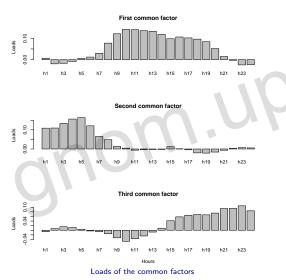
- Non-parametric statistic methods such as clustering or bootstrapping applied to historical data.
- ARIMA models
- Neural networks models
- Dynamic regressions

# Factor Model Approach (Muñoz, Corchero 2009)

- Time Series Factor Analysis (Gilbert P.D., Meijer E.2005) estimates measurement model for time series data with as few assumptions as possible about the dynamic process governing the factors. It estimates parameters and predicts factor scores.
- The forecasting model provide suitable scenarios for the optimization model.
- The factor model allows to identify common unobserved factors which represent the relationship between the hours of a day.

Scenario generation

## Factor model results



 3 significant factors, based on eigenvalues of the sample correlation matrix.

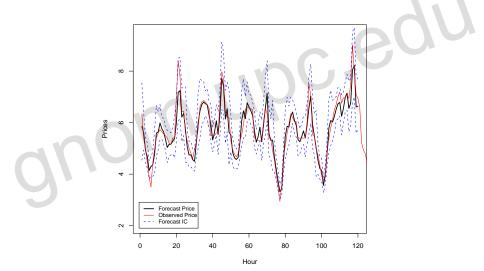
20/58

 Data set: work days from January 1<sup>rts</sup>, 2007 to January 1<sup>rts</sup>, 2009.

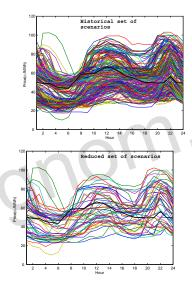
21/58

Scenario generation

## Out of sample forecasting results



## The spot price scenarios



An initial set of scenarios for the random variable  $\lambda$  is generated from the discretization of the confidence interval of the TSFA forecast (250 scenarios in the example).

Scenario reduction techniques are applied to reduce the number of scenarios preserving at maximum the characteristics of the observed data (50 scenarios in the example). <sup>a</sup>

<sup>&</sup>lt;sup>a</sup> Gröwe-Kuska et al. Scenario Reduction and Scenario Tree Construction for Pow

The model: stochastic programming

Optimization model



## 2 The model: stochastic programming

- Stochastic Programming
- Scenario generation
- Optimization model
  - **Optimal Bid Function**

# Variables

#### First stage variables: $t \in T, i \in I$

- Unit commitment:  $u_{it} \in \{0,1\}$ ,  $c_{it}^u$ ,  $c_{it}^d$
- Instrumental price offer bid : q<sub>it</sub>
- Scheduled energy for futures contract  $j: f_{itj} \ j \in F$
- Scheduled energy for bilaterals contract: b<sub>it</sub>

#### Second stage variables $t \in T$ , $i \in I$ , $s \in S$

- Matched energy:  $p_{it}^{M,s}$
- Total generation: p<sup>s</sup><sub>it</sub>

# Physical Future Contracts modeling

- A Base Load Futures Contract  $j \in F$  consists in a pair  $(L_j^{FC}, \lambda_j^{FC})$
- L<sub>j</sub><sup>FC</sup>: amount of energy (MWh) to be procured each interval of the delivery period by the set U<sub>j</sub> of generation units.
- $\lambda_i^{FC}$ : price of the contract (c $\in$ /MWh).

#### Physical future contract contraints:

$$\sum_{i \in U_j} f_{itj} = L_j^{FC}, \ j \in F, \ t \in T$$
$$f_{itj} \ge 0, \ j \in F, \ i \in I, \ t \in T$$

# Base Load Bilateral Contracts modeling

- A Bilateral Contract  $k \in B$  consists in a pair  $(L_k^{\scriptscriptstyle BC}, \lambda_k^{\scriptscriptstyle BC})$
- $L_k^{BC}$ : amount of energy (MWh) to be procured each interval t of the delivery period.
- $\lambda_k^{BC}$ : price of the contract (c $\in$ /MWh).

#### Bilateral contract constraints:

$$\sum_{i\in I} b_{it} = \sum_{k\in B} L_k^{BC}, \ t\in T$$

$$0 \leq b_{it} \leq P_i u_{it} , i \in I , t \in T$$

# MIBEL's bidding rules

(BR1) To guarantee its inclusion in the operational programming, any committed unit i ( $u_{it} = 1$ ) would bid its minimum generation level  $\underline{P}_i$  at zero price (instrumental price bid  $q_{it}$ ).

27/58

- (BR2) If generator *i* contributes with f<sub>itj</sub> MWh at period t to the coverage of the FC *j*, then the energy f<sub>itj</sub> must be included into the instrumental price bid q<sub>it</sub>.
  (BR3) If generator *i* contributes with b<sub>it</sub> MWh at period t to the coverage of the BCs, then the energy b<sub>it</sub> must be excluded from the bid to the DAM. Unit *i* can
  - offer its remaining production capacity  $\overline{P}_i b_{it}$  to the pool.

## Day-ahead market bidding model: constraints

#### Matched energy:

BR3) 
$$p_{it}^{M,s} \leq \overline{P}_i u_{it} - b_{it}$$
,  $i \in I$ ,  $t \in T$ ,  $s \in S$ 

$$(\mathsf{BR1}) \ p_{it}^{M,s} \ge q_{it} \ , \ i \in I \ , \ t \in T \ , \ s \in S$$

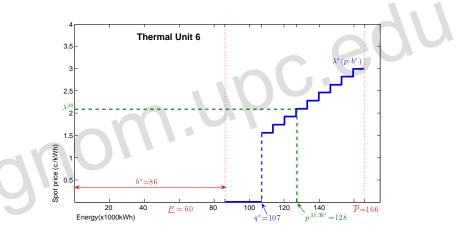
#### Instrumental price bid:

$$\begin{array}{ll} (\mathsf{BR1+3}) & q_{it} \geq \underline{P}_i u_{it} - b_{it} \ , \ i \in I \ , \ t \in T \\ \\ (\mathsf{BR2}) & q_{it} \geq \sum_{i \mid i \in U_i} f_{itj} \ , \ t \in T \ , \ i \in I \end{array}$$

#### Total energy generation:

$$p_{it}^{s} = b_{it} + p_{it}^{M,s}, t \in T, i \in I, s \in S$$

## Graphical representation of the optimal bidding curve



Optimal bidding curve for thermal unit 6 at interval 18

## Day-ahead market bidding model: assumption

Our optimization model doesn't include any explicit representation of the optimal bid function. It relies on the following assumption:

#### Assumption

For any thermal unit i committed at period t there exists a bid function (optimal)  $\lambda_{it}^{b}$  such that:

$$p_{it}^{M,s*} = p_{it}^{M}(\lambda_t^s) \quad \forall s \in S$$
 (1)

with  $p_{it}^{M,s*}$  the optimal value of the matched energy variable  $p_{it}^{M,s}$ 

The correctness of this assumption can be proved.

## Start-up and shut-down costs

• Let  $c_i^{on}$  and  $c_i^{off}$  be the constant start-up and shut-down costs, respectively, of thermal unit *i*.

Start-up and shut-down costs constraints:

$$\begin{aligned} c^u_{it} \geq c^{on}_i [u_{it} - u_{i,(t-1)}] & t \in T \setminus \{1\}, \ i \in I \\ c^d_{it} \geq c^{off}_i [u_{i,(t-1)} - u_{it}] & t \in T \setminus \{1\}, \ i \in I \end{aligned}$$

# Minimum operation and idle time

- Let  $t_i^{on}$  (resp.  $t_i^{off}$ ) be the number of consecutive periods unit *i* must be online (offline) once it has been turned on (shut down).
- There is a set of complicated linear inequalities involving variables  $u_{it}$  and parameters  $t_i^{on}$ ,  $t_i^{off}$ , that ensures satisfaction of the minimum up/down times of each unit *i*.

#### Minimum up/down time constraints:

$$u \in X(t^{on}, t^{off})$$

# **Objective function**

#### Maximization of the day-ahead market clearing's benefits

$$\max_{p,q,f,b} \sum_{t \in T} \sum_{i \in I} \left( -c_{it}^{u} - c_{it}^{d} - c_{it}^{b} u_{it} + \sum_{s \in S} P^{s} \left[ \lambda_{t}^{Ds} p_{it}^{M,s} - (c_{i}^{l} p_{it}^{s} + c_{i}^{q} (p_{it}^{s})^{2}) \right] \right)$$

Incomes from Futures and bilateral contracts (constant):

• Futures contracts:  $\sum_{t \in T} \sum_{j \in J} \left( \lambda_j^{FC} - \lambda_t \right) L_t^{FC}$ 

• Bilateral contracts:  $|T| \sum_{k \in B} \lambda_k^{BC} L_k^{BC}$ 

# Summary of the model

Problem DABFC

(Day-Ahead bid with Bilateral and Futures Contracts)

Max E[Profit from the Day-ahead market]

s.t. Physical future contract coverage

Bilateral contract coverage

Matched energy

Instrumental price bid

Total energy generation

Start-up and shut-down costs

Minimum operation and idle time

(Mixed Integer Quadratic Programming (MIQP) problem)

## 2 The model: stochastic programming

- Stochastic Programming
- Scenario generation

**Optimal Bid Function** 

- Optimization model
- Optimal Bid Function

# Day-ahead market bidding model: assumption

Remember that the DABFC model was built assuming the following:

#### Assumption

For any thermal unit i committed at period t there exists a bid function (optimal)  $\lambda_{it}^{b}$  such that:

$$p_{it}^{M,s*} = p_{it}^{M}(\lambda_t^s) \quad \forall s \in S$$
 (2)

with  $p_{it}^{M,s*}$  the optimal value of the matched energy variable  $p_{it}^{M,s}$ 

Electricity Market Optimization - F.-Javier Heredia et al. - NUMOPEN 2010 - CRM Barcelona October 14, 2010 The model: stochastic programming Optimal Bid Function

## DABFC's optimal bid function

The following bid function can be proved to match the assumption:

#### Lemma (Optimal bid function)

Let  $x^{*'} = [p^{M,*}, p^*, q^*, f^*, b^*, u^*]'$  be an optimal solution of the (DABFC) problem and i any thermal unit committed on period t at the optimal solution. Then the bid function:

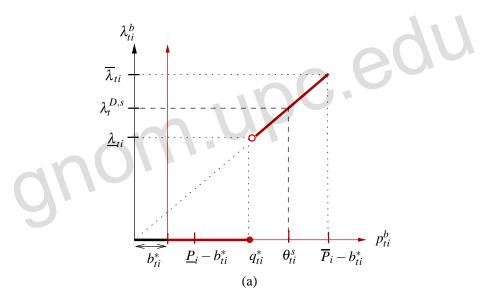
$$\lambda_{it}^{*}(p_{it}; b_{it}^{*}, q_{it}^{*}) = \begin{cases} 0 & \text{if } p_{it} \leq q_{it}^{*} \\ 2c_{i}^{q}(p_{it} + b_{it}^{*}) + c_{i}^{l} & \text{if } q_{it}^{*} < p_{it} \leq (\overline{P}_{i} - b_{it}^{*}) \end{cases}$$

is optimal w.r.t. the (DABFC) problem and the optimum  $x^*$ .

(Proof: KKT conditions of DABFC)

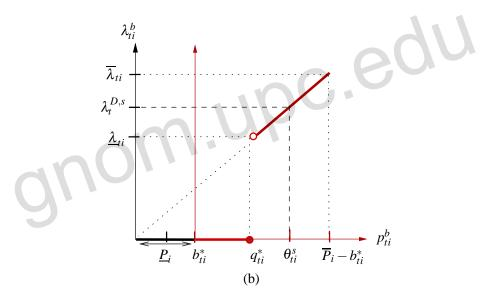
Electricity Market Optimization - F.-Javier Heredia et al. - NUMOPEN 2010 - CRM Barcelona October 14, 2010 The model: stochastic programming Optimal Bid Function 38/58

#### DABFC's optimal bid function



Electricity Market Optimization - F.-Javier Heredia et al. - NUMOPEN 2010 - CRM Barcelona October 14, 2010 The model: stochastic programming Optimal Bid Function

#### DABFC's optimal bid function

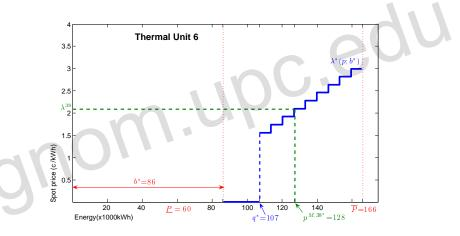


39/58

Electricity Market Optimization - F.-Javier Heredia et al. - NUMOPEN 2010 - CRM Barcelona October 14, 2010 The model: stochastic programming

**Optimal Bid Function** 

## Actual DABFC's optimal bid



Optimal bidding curve for thermal unit 6 at interval 18

The problem : Iberian Electricity Market

- 2 The model: stochastic programming
- 3 The optimization: perspective cuts
  - Convex envelope and the perspective function
  - Implementation and numerical tests

The results: from data to optimal bid.

Conclusions

41/58

Electricity Market Optimization - F.-Javier Heredia et al. - NUMOPEN 2010 - CRM Barcelona October 14, 2010 The optimization: perspective cuts Convex envelope and the perspective function

## Motivation

- Model (DABFC) is a Mixed-Integer Quadratic Program (MIQP), which is difficult to solve efficiently, especially for large-scale instances.
- A possibility is to approximate the quadratic objective function f(p, u)

$$f(p,u) = c^q p^2 + c^l p + c^b u$$

by means of perspective cuts (Frangioni and Gentile, 2006), so that this problem can be solved as a Mixed-Integer Linear Program (MILP) by general-purpose MILP solvers. Electricity Market Optimization - F.-Javier Heredia et al. - NUMOPEN 2010 - CRM Barcelona October 14, 2010

The optimization: perspective cuts

Convex envelope and the perspective function

## PC formulation (PCF)

#### Objective function for PCF

$$\begin{split} \min_{p,q,f,b} \mathbf{E}_{\lambda^{\mathcal{D}}} \left[ B(u, c^{u}, c^{d}, p^{M}, p; \lambda^{\mathcal{D}}) \right] = \\ &= \sum_{t \in \mathcal{T}} \sum_{i \in \mathcal{I}} \left( c^{u}_{it} + c^{d}_{it} + \sum_{s \in \mathcal{S}} P^{s} \left[ v^{s}_{it} - \lambda^{\mathcal{D}s}_{t} p^{M,s}_{it} \right] \right) \end{split}$$

Initial PCs added to the constraints of DABFC for each (i, t, s)

$$\begin{aligned} v_{it}^s &\geq (2c_i^q \underline{P}_i + c_i^l) p_{it}^s + (c_i^b - c_i^q \underline{P}_i^2) u_{it} \\ v_{it}^s &\geq (2c_i^q \overline{P}_i + c_i^l) p_{it}^s + (c_i^b - c_i^q \overline{P}_i^2) u_{it} \end{aligned}$$

Electricity Market Optimization - F.-Javier Heredia et al. - NUMOPEN 2010 - CRM Barcelona October 14, 2010 The optimization: perspective cuts Implementation and numerical tests

## Implementation

• The numerical experiments solved several instances of the DABFC problem with two different procedures:

MIQP The MIQP solver of Cplex 12.1 PCF The MILP solver of Cplex 12.1 were the dynamic generation of PCs was implemented by means of the cutcallback procedure.

- The same sophisticated tools (valid inequalities, branching rules, ...) are used for both formulations: MIQP and PCF.
- The tests have been performed on DELL OPTIPLEX GX620 Intel Pentium with 4 CPU and 3.40 GHz, Linux (Suse 11.0)

Electricity Market Optimization - F.-Javier Heredia et al. - NUMOPEN 2010 - CRM Barcelona October 14, 2010 The optimization: perspective cuts Implementation and numerical tests

## Test problems

| Prob.   | $ \mathcal{F} $ | $ \mathcal{S} $ | $ \mathcal{I} $ | $ \mathcal{T} $ | # var | # var <sub>PCF</sub> | # bin | # constr |
|---------|-----------------|-----------------|-----------------|-----------------|-------|----------------------|-------|----------|
| fcbcuc1 | 2               | 2               | 4               | 6               | 264   | 312                  | 24    | 428      |
| fcbcuc3 | 2               | 2               | 4               | 24              | 1056  | 1248                 | 96    | 1688     |
| fcbcuc4 | 2               | 4               | 6               | 24              | 2160  | 2736                 | 144   | 3970     |
| fcbcuc5 | 3               | 4               | 10              | 24              | 3840  | 4800                 | 240   | 6596     |
| fcbcuc6 | 3               | 5               | 10              | 24              | 4320  | 5520                 | 240   | 7796     |
| fcbcuc7 | 3               | 10              | 10              | 24              | 6720  | 9120                 | 240   | 13796    |
| ismp09  | 3               | 61              | 10              | 24              | 31200 | 45840                | 240   | 74996    |

If we use PCF the problem increases the number of variables in  $m = |\mathcal{T}| \cdot |\mathcal{I}| \cdot |\mathcal{S}|$  and the number of constraints in  $2 \cdot m$ .

Electricity Market Optimization - F.-Javier Heredia et al. - NUMOPEN 2010 - CRM Barcelona October 14, 2010

The optimization: perspective cuts

Q\

Implementation and numerical tests

## CPU times and number of PC

| Prob.   | MIQP    | PCF     | PCF/MIQP | # PC  |
|---------|---------|---------|----------|-------|
| fcbcuc1 | 0.19    | 0.14    | 0.73     | 166   |
| fcbcuc3 | 1.31    | 0.27    | 0.20     | 784   |
| fcbcuc4 | 26.64   | 1.5     | 0.05     | 2271  |
| fcbcuc5 | 37.27   | 3.82    | 0.10     | 2720  |
| fcbcuc6 | 21.70   | 5.47    | 0.25     | 3665  |
| fcbcuc7 | 169,5   | 33.87   | 0.20     | 9687  |
| ismp09  | 13231.4 | 1350.89 | 0.10     | 45361 |

- 1 The problem : Iberian Electricity Market
- 2 The model: stochastic programming
- 3 The optimization: perspective cuts
- 4 The results: from data to optimal bid.
  - Case Study characteristics
  - Results
  - Conclusions

Electricity Market Optimization - F.-Javier Heredia et al. - NUMOPEN 2010 - CRM Barcelona October 14, 2010 The results: from data to optimal bid. Case Study characteristics

## Case Study characteristics

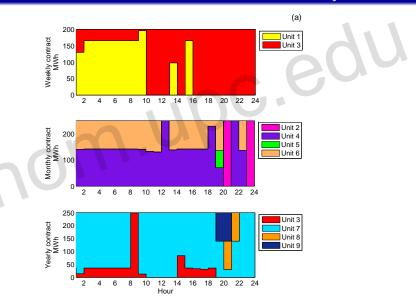
- The DABFC model has been tested using real data from a GenCo and market prices of the MIBEL's DAM.
- 9 thermal generation units (6 coal, 3 fuel) from a Spanish generation company with daily bidding in the MIBEL

| $[\overline{P} - \underline{P}]$ (MW) | 160-243  | 250-550  | 80 | -260    | 160-340 |         | 30-70 |  |
|---------------------------------------|----------|----------|----|---------|---------|---------|-------|--|
| <i>min<sub>on/off</sub></i> (h)       | 3        | 3        |    | 3       |         | 4       |       |  |
| $[\overline{P} - \underline{P}]$ (M   | W) 60-14 | 40 160-3 | 40 | 110-157 |         | 110-157 |       |  |
| min <sub>on/off</sub> (               | h) 3     | 3        |    | 4       |         | 4       |       |  |

- Pool of base load BC with 300MWh.
- 3 physical futures contracts with 200MWh, 250MWh and 250MWh.
- Model implemented and solved with AMPL/CPLEX 11.0.

Electricity Market Optimization - F.-Javier Heredia et al. - NUMOPEN 2010 - CRM Barcelona October 14, 2010 The results: from data to optimal bid. Results

## Economic dispatch of each futures contracts $f_{iti}^*$

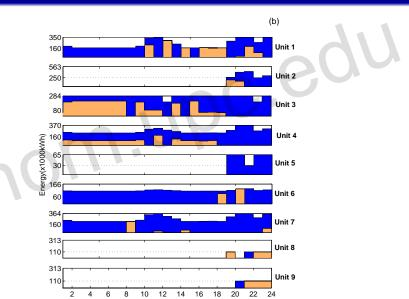


49/58

Electricity Market Optimization - F.-Javier Heredia et al. - NUMOPEN 2010 - CRM Barcelona October 14, 2010 The results: from data to optimal bid.

Results

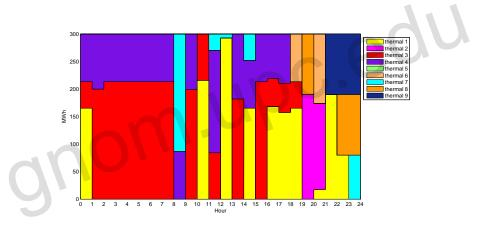
## Unit commitment, $q_{it}^*$ and $b_{it}^*$



50/58

Electricity Market Optimization - F.-Javier Heredia et al. - NUMOPEN 2010 - CRM Barcelona October 14, 2010 The results: from data to optimal bid. Results

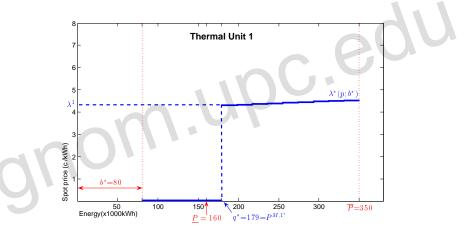
## Settlement of the bilateral contracts $(b_{ti}^*)$



Electricity Market Optimization - F.-Javier Heredia et al. - NUMOPEN 2010 - CRM Barcelona October 14, 2010 The results: from data to optimal bid.

Results

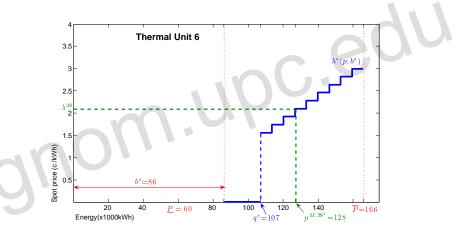
## Results: optimal bidding curve



Optimal bidding curve for thermal unit 1 at interval 23

Electricity Market Optimization - F.-Javier Heredia et al. - NUMOPEN 2010 - CRM Barcelona October 14, 2010 The results: from data to optimal bid. Results

## Results: optimal bidding curve



Optimal bidding curve for thermal unit 6 at interval 18

- 1 The problem : Iberian Electricity Market
- 2 The model: stochastic programming
- 3 The optimization: perspective cuts
  - 4 The results: from data to optimal bid.

#### 5 Conclusions

# Conclusions (I/III)

- We have presented an Optimal Bidding Model for a price-taker generation company operating both in the MIBEL Derivatives and Day-Ahead Electricity Market.
- The model developed gives the producer:
  - The optimal bid for the spot market.
  - The optimal allocation of the physical futures and bilateral contracts among the thermal units
  - The unit commitment

following in detail the MIBEL rules.

# Conclusions (II/III)

Besides the work presented in this talk, other developments has been/will be undertaken:

- Virtual power plants operation (Heredia, Rider, Corchero 2008).
- Combined cycle units operation (Heredia, Rider, Corchero 2009).
- Hydro generation units operation and Italian electricity market (Vespucci, Corchero, Innorta, Heredia 2009).
- Modeling of the reserve and intraday market (Corchero, Heredia 2010)
- Proximal Bundle Methods (Heredia, Aldasoro, 2010)
- Branch&Fix Coordination (Mijangos, Heredia 2011?)

Electricity Market Optimization - F.-Javier Heredia et al. - NUMOPEN 2010 - CRM Barcelona October 14, 2010 Conclusions

# Conclusions (III/III)

The complete papers can be downloaded from my personal webpage:

http://www-eio.upc.es/ heredia/

and also from the website of the Group on Numerical Optimization and Modeling (UPC):

http://www.gnom.upc.edu/

# Electricity Market Optimization: finding the best bid through stochastic programming.

#### F.J. Heredia<sup>1</sup> C. Corchero<sup>1</sup>, M.P. Muñoz<sup>1</sup>,Eugenio Mijangos<sup>2</sup>

<sup>1</sup>Department of Statistics and Operations Research Universitat Politècnica de Catalunya (UPC)

<sup>2</sup>Department of Applied Mathematics, Statistics and Operations Research Universidad del Pais Vasco (UPV/EHU)

Project DPI2008-02154, Ministry of Science and Innovation, Spain

#### NUMOPEN 2010 - Barcelona, October 14, 2010